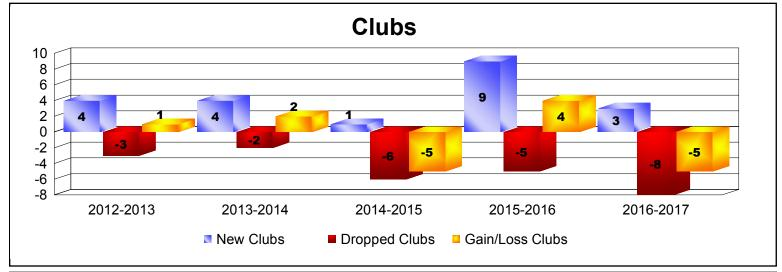
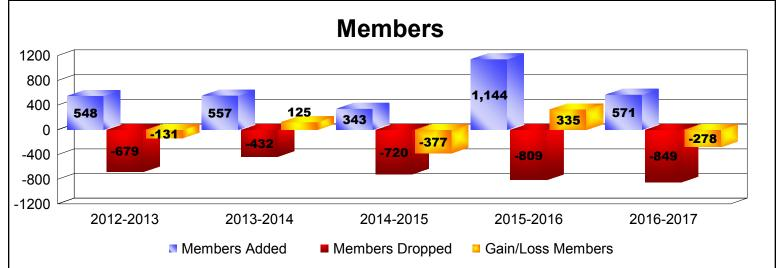
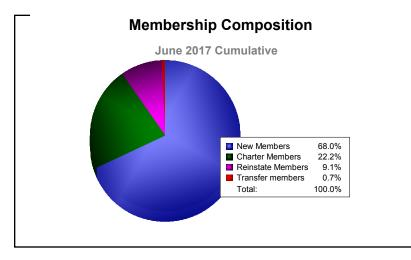
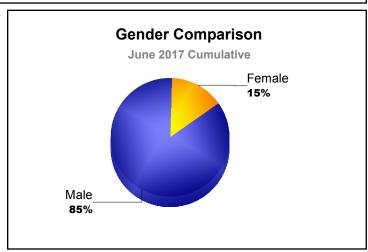
District 356 B As of June 2017 Cumulative

Year	New Clubs	Dropped Clubs	Gain/ Loss Clubs	New Members	Charter Members	Reinstate Members	Transfer Members	Total Member Added	Total Members Dropped	Gain/ Loss Members
2012-2013	4	-3	1	406	96	42	4	548	-679	-131
2013-2014	4	-2	2	431	114	7	5	557	-432	125
2014-2015	1	-6	-5	292	39	11	1	343	-720	-377
2015-2016	9	-5	4	800	304	37	3	1144	-809	335
2016-2017	3	-8	-5	388	127	52	4	571	-849	-278
Average	4	-5	-1	463	136	30	3	633	-698	-65









MBR0065 Page 1 of 1 7/21/2017 12:51:15PM